The Basic Structure of Present-Day Galaxies

1) Basic description of galaxy 'components'

- Stellar distribution: bulge, disk, bars,
- Distribution of gas (and dust)
- Dark matter halo

2) Parameter Relations in Galaxies

- Tully-Fisher, the 'Fundamental Plane' and the Kormendy relations
- Morphology, mass vs. kinematics
- Stellar mass vs. halo mass

3) Morphology and structure vs. formation history


- the sizes of disk galaxies
- the shapes of massive galaxies

4) Extreme ends of the galaxy property spectrum

- the smallest galaxies
- the most massive galaxies and galaxy clusters

5) Some comments on the Milky Way


(see IMPRS 2007 lecture notes on the web; UID/Pssw imprs-mwg/mwg-imprs)



GALEX FUV + NUV (1500/2500 A) $H\alpha + R$

MIPS 24 µm


IRAC 8.0 μm







Interacting/merging galaxies









X-ray (hot gas) in nearby Elliptical galaxies with Chandra satellite

Basic Description of the Stellar Distribution

- For fairly massive galaxies a basic twocomponent description of the stellar distribution proves useful:
 - Bulges/spheroids
- Radial profile description Sersic (1968) profile


Disks

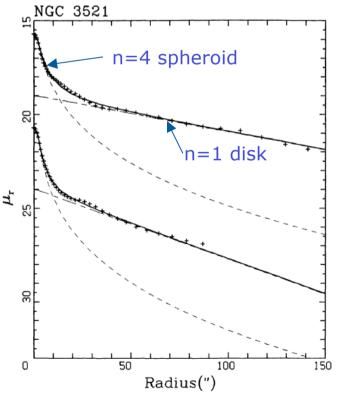
$$\Sigma(r) = \Sigma_e e^{-\kappa [(r/r_e)^{1/n} - 1]}$$

$$\kappa \approx 2n - 0.331$$

Disks: $n \sim 1$: 'exponential profile' Spheroids: $n \sim 2-5$ (n=4: deVaucouleur) NB: $n_{spheroid} = f(L_{spheroid})$

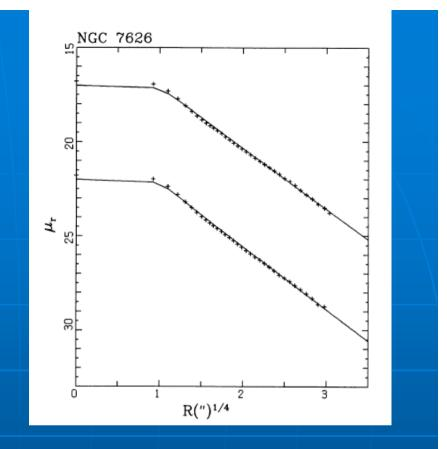
Note: bulge/disk approach (3D shape $\leftarrow \rightarrow$ profile) not sensible for low-mass galaxies





Radial profiles: Comments

- Many (massive) elli[pticals fit the de Vaucouleur's profile beautifully
- Bulge-disk decompositions on the basis of radial profles alone are terribly prone to fitting degeneracies



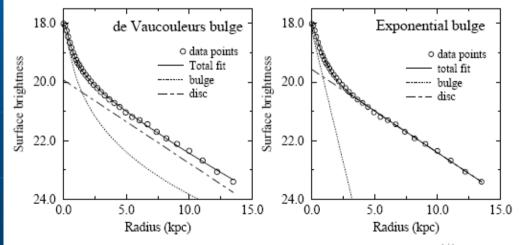
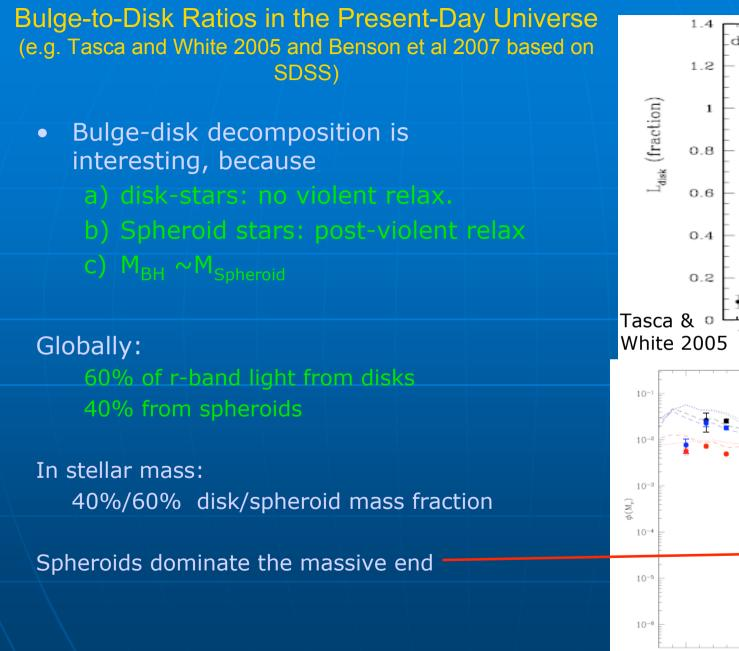
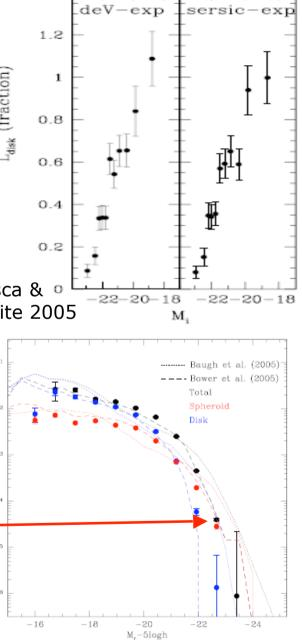


Figure 2: Decomposition of NGC2708 with both models. (a) (Left panel): $r^{1/4}$ bulge. (b) (Right panel): Exponential bulge.





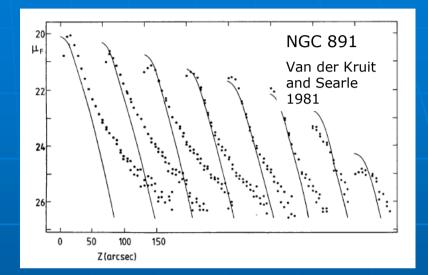
Structure of Galaxy Disks I

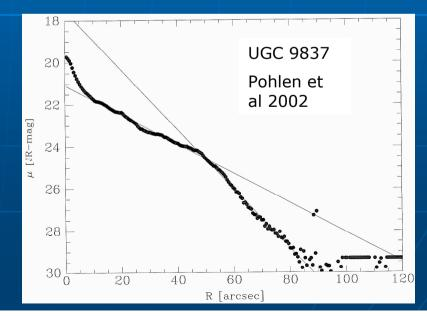
- Vertical stellar profile can often be described by $f(z) = \operatorname{sech}^{2/N}(Nz/z_0)$,
- In most galaxy disks a description by two vertical components is suggested (incl. Milky Way)

Thicker \rightarrow more (vertical)

kinetic energy \rightarrow Why?

- (Some) stellar disks are 'truncated' in radius
 - Max. angular momentum, or
 - Threshold in star-formation efficiency?



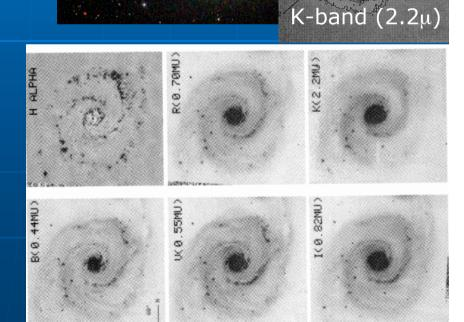


Structure of Galaxy Disks II

- Stellar bars are common in disk galaxies
 - Often only recognized in near-IR images (less dust)
 - Consequence of disk instability
 - Effective means of angular momentum transport
- SDSS (NYU Catalog)

- Spiral arms are common and coherent features
 - even after accounting for young stars

• e.g. M51, Rix and Rieke 1995



The 3D Shapes of Spheroidal Galaxies

• What is the relation between intrinsic shape and projected ellipticity

axially symmetric case (oblate or prolate, see Binney/Merrifield):

 $q_{\text{internal}}^2 \sin^2 i + \cos^2 i = \begin{cases} q_{\text{projected}}^2 & \text{(oblate)} \\ 1/q_{\text{projected}}^2 & \text{(prolate)} \end{cases}$

If we view a sample from random angles, then cos(i) is uniform →

<u>a:b:c≈1:0.95:0.7</u>



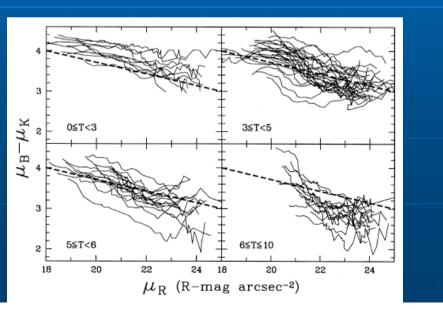
• Massive spheroidal galaxies are nearly oblate and only somewhat flat

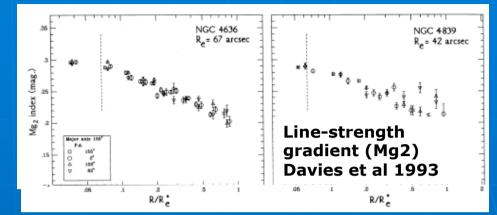
Color-gradients in Galaxies

- Almost all galaxies become bluer outward
- Combination of
 - Decreasing dust
 - Decreasing age(?)
 - + Decreasing metallicity
- Sheroids are redder/older than disks

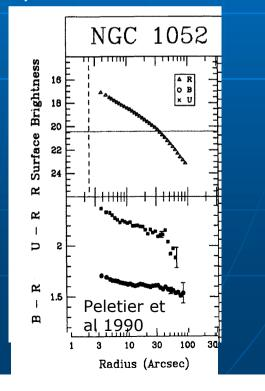
Ensemble of spiral galaxies with dust and red bulges at the center \rightarrow

(de Jong 1996)





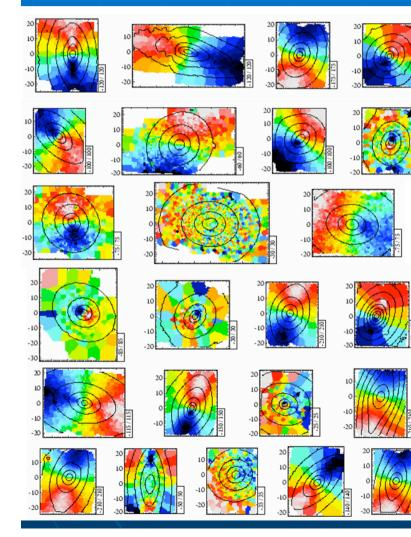
(dust-free) massive spheroids

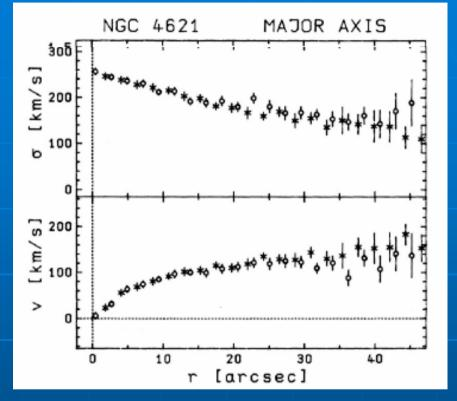


Basic Kinematics of Spheroidal Galaxies

Stellar velocity fields for nearby spheroidal galaxies

(Capellari, deZeeuw, Bacon, et al 2005)





- Generically:
 - Rotation rises slowly outwards
 - Dispersion falls gently outward
- $0 < v/\sigma < 1.5$

"Interstellar Gas" in Galaxies

Interstellar gas occurs in a wide range of physical conditions

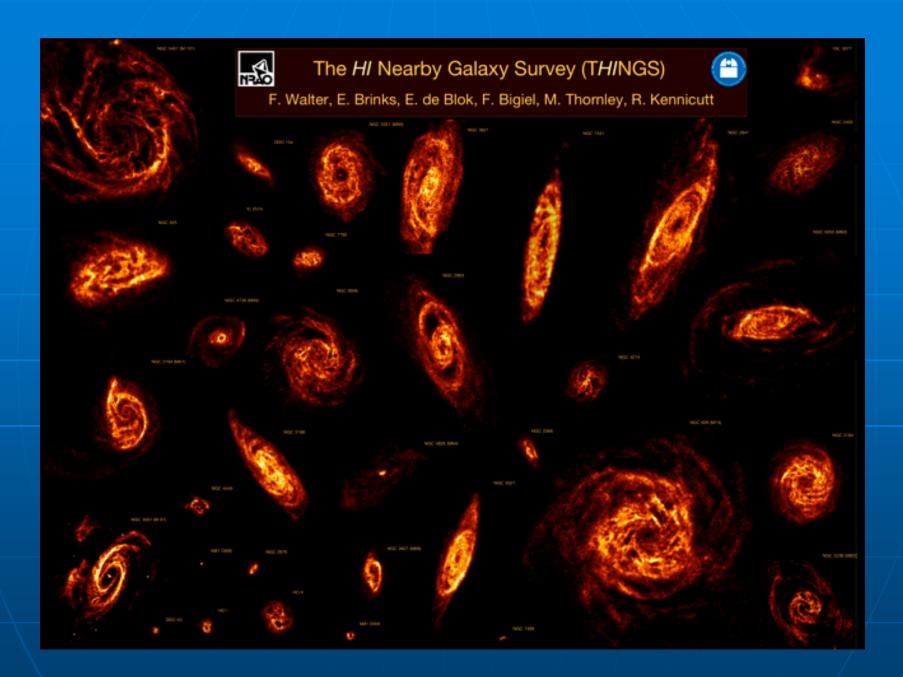
Name	State	Density	Temperature	Main diagnostics
"hot"	fully ionized	10 ⁻² cm ⁻³	10 ⁶ K	X-rays UV absorption
warm (H II)	fully ionized	1cm ⁻³	104 K	Optical emission lines
neutral (H I)	neutral atomic	1 cm ⁻³	10² K	21cm line
"cold" molecular gas	molecular	100	20 K	CO lines (radio, sub-mm)

What sets the temperature and the physical state of the gas?

Heating processes

- photo-ionization
- mechanical (shock) heating

Cooling processes - Bremsstrahlung - line cooling

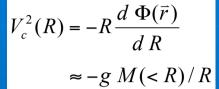


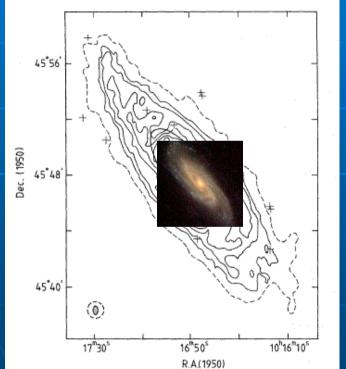
Galaxies and their Dark Matter Halos

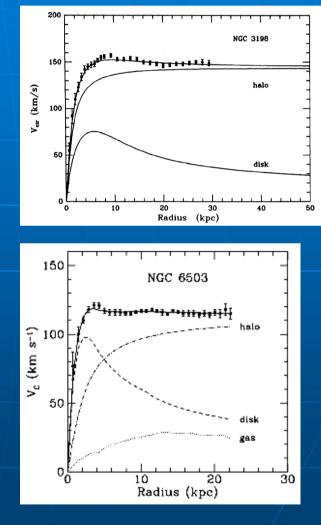
- All evidence for dark matter halos on galaxy scales comes from the comparison/modeling of kinematic tracers with identified mass components.
- Kinematic tracers: stars, cold gas (HI and Ha), hot gas (X-ray), satellites (GCs and galaxies) and photons
- Identified (baryonic) mass components: stars, hot gas (in clusters), cold gas (~10% of stars)
- *Historically:*
 - Need for dark matter from dynamics on scales of galaxies played an enormous role in establishing its (dynamical) existence
- Current Paradigm:
 - Dark matter is a indispensible ingredient in structure formation; galaxies are the places where DM is leasyt dominant → DM studies on galaxy scales can be tricky

Observational Constraints on Dark Matter Halos around Big Galaxies

a) HI rotation curves "flat" to ~ 30 kpc (» R_{opt})

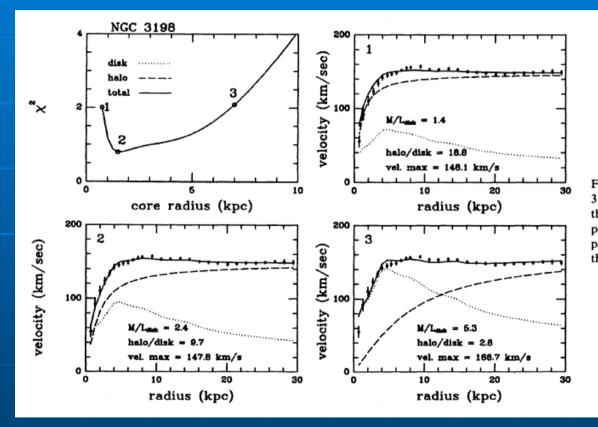






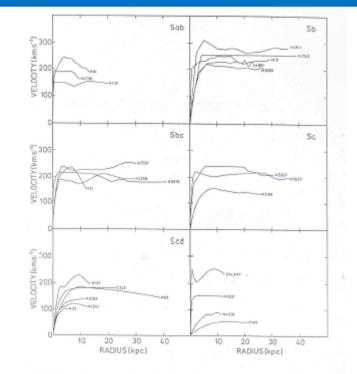
Model fits to HI rotation curves

Note: can't constrain 2 functions, $\rho_{*}\left(r\right)$ and $\rho_{\text{ DM}}\left(r\right)$, by 1 function $V_{c}^{\left(r\right)}$



Rotation Curves are "Flat"

- At small radii the stars (probably) dominate
- At large radii the dark matter dominates
- No obvious reason at first that the rotation curve does not show the transition from the star to the DM dominated regime



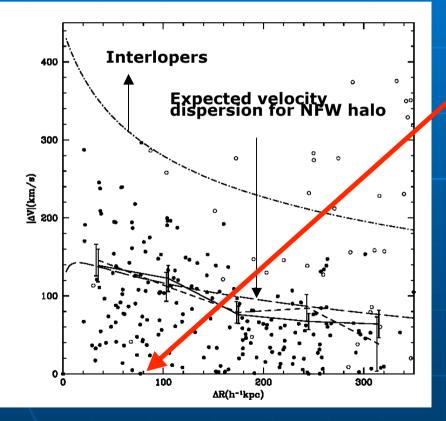
FIGHER 1. Potation surves of 25 galaxies of various Hubble types.


HI(21cm)-rotation curves of spiral galaxies from Bosma, Phd thesis (1979)

Dark Matter Halos at large radii

Use satellite galaxies (Zaritsky 1994) e.g. Prada et al 2002 by stacking images → DM halos around MW-like galaxies extend to >200kpc NFW profile:

 $\rho(r) = \delta_s / [(r/r_s) (I + r/r_s)^2]$



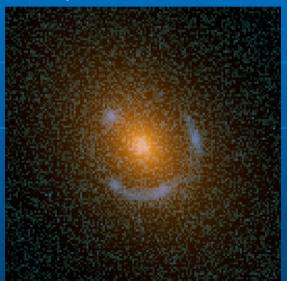


Present-Day knowledge about Dark Matter Halos

c) Sytrong and weak gravitational lensing

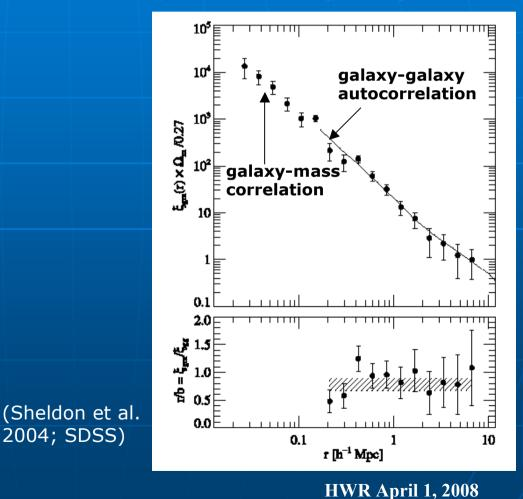
(Maoz and Rix 1993; Brainerd et al 1988; McKay et al 2001)

Background galaxy lensed into arcs by lens



Correlation function between

- a) Shear (from gravitational lensing seen in background images
- b) Position of foreground galaxies

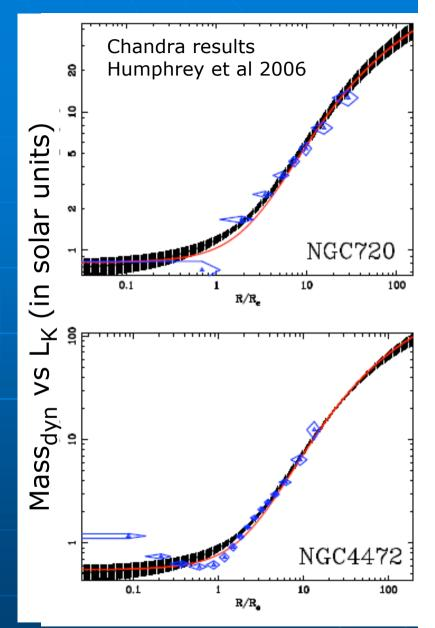


X-ray gas around massive galaxies

- Only in massive galaxies (and galaxy clusters) is the 'hot' phase hot enough to be detected by current X-ray satellites
- Assume gas is in (approximate) hydrostatic equilibrium

$$\ln\left(\frac{\rho_g}{\rho_{g0}}\right) = -\ln\left(\frac{T}{T_0}\right) - G\mu m_p \int_{R_0}^R \frac{M_{grav}(< R)}{kTR^2} dR$$

 In all massive galaxies with good measurements:
 DM halo with properties expected from ΛCDM (NFW halo)



2) 'Parameter Relations' in (Present-Day) Galaxies

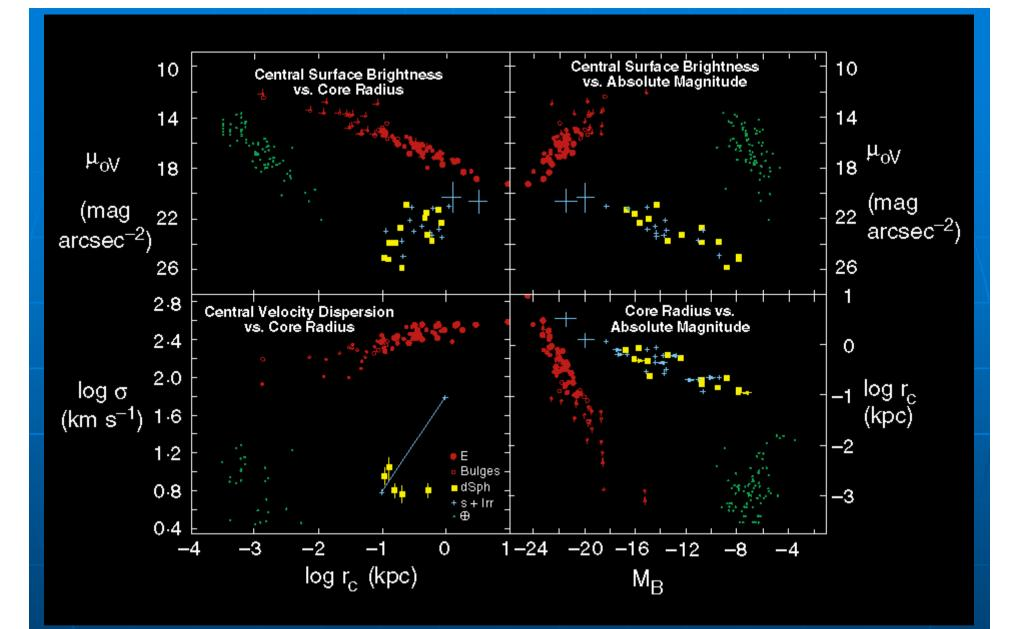
Many parameters with which to describe the stellar component of galaxies are tightly correlated (though such correlations are/were not 'expected')

Most of them can be cast as

(stellar) luminosity/mass vs

- size
- characteristic velocity (Tully-Fisher; Faber-Jackson)
- 3D shape
- (radial) concentration, black hole mass

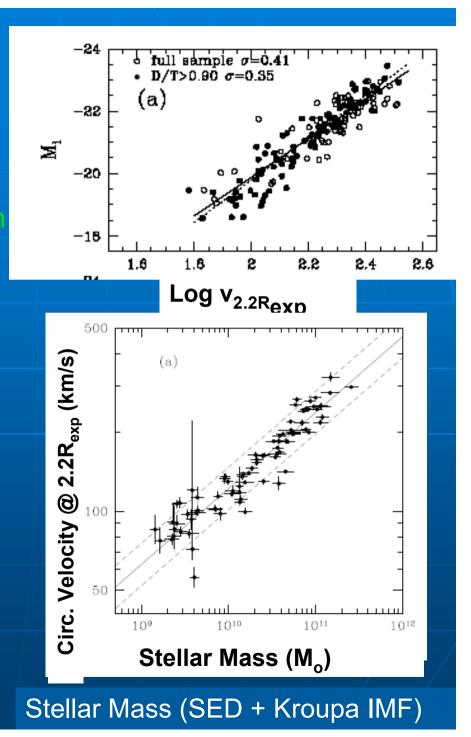
These correlations are important constraints on galaxy formation mechanisms



John Kormendy has been a pioneer in pointing out that the photometric descriptions are correlated

The 'Tully-Fisher' Relation for Disk Galaxies

- Tully&Fisher 1977
 - HI linewidth correlates well with absolute magnitude of spiral galaxy.
- In general:
 - Correlation between circular velocity and stellar luminosity
 - L_{opt} can predict v_{circ} to ~5-8%
 - $M_*, L_{opt} \sim v_c^{3-4}$
- Historically: extremely important distance indicator
- Now: also constraint on galaxy formation



Explanations for a Tully-Fisher-like relation

• Let's consider the self-gravitating case

 $v_{max}^2 \sim G\Sigma_0 R_d$ with Σ_0 central mass density and R_d scale length

 $\Rightarrow L \sim v_{max}^4 I_0^{-1} \Gamma_{disk}^{-2} \quad \text{with } I_0 = \Sigma_0 / \Gamma_{disk}$

Right slope, but central surface brightness/mass density should be a 3rd parameter

• Let's presume the disk is a small fraction assembled from a DM halo For the halo (also Mo, Mao and White 1993) $\Delta_{vir}(z)$

$$r_{\rm vir} = \sqrt{\frac{2}{\Delta_{\rm vir}(z)}} \frac{V_{\rm vir}}{H(z)}$$
 and $M_{\rm vir} = \sqrt{\frac{2}{\Delta_{\rm vir}(z)}} \frac{V_{\rm vir}^3}{GH(z)}$ $\rho_{\rm crit} = 3H^2(z)/(8\pi G)$

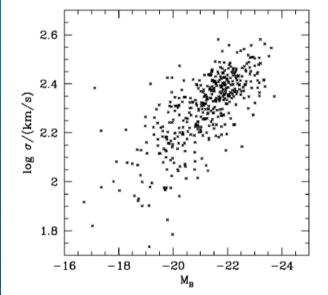
$$M_{\rm d} \approx 1.3 \times 10^{11} h^{-1} \,{\rm M}_{\odot} \left(\frac{m_{\rm d}}{0.05}\right) \left(\frac{V_{\rm vir}}{200 \,{\rm km \, s^{-1}}}\right)^{2}$$

with NO surface brighness/mass dependence!

HWR April 1, 2008

lensitv of the universe

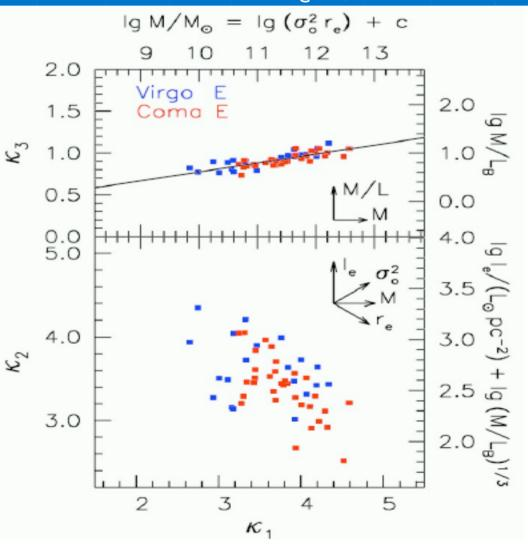
Parameter relations for (massive) spheroids: Faber-Jackson and the 'fundamental plane'



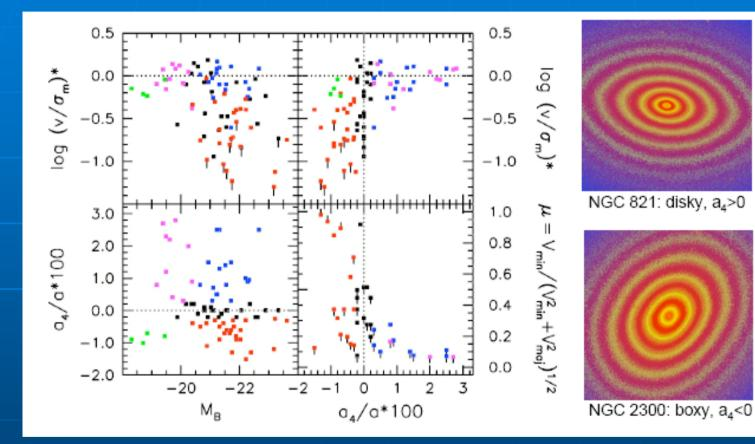
Faber-Jackson relation between central velocity dispersion and total magnitude of elliptical galaxies (L_B ~ σ⁴).

- For spheroids: →
 3-parameter relation!!
- M/L = f(M)

One version of the 'fundamental plane', involving L, R_e, σ_*




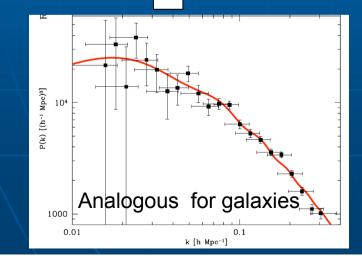
Rotation support and isophote shape = f(L)



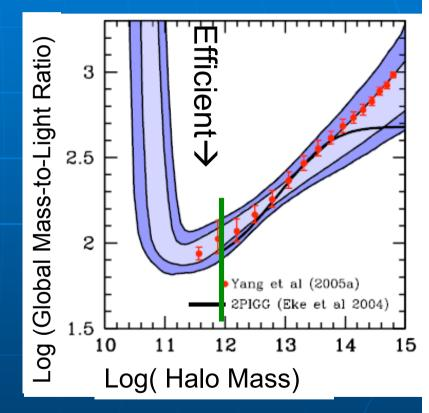
Stellar mass vs. Halo Mass How efficient is galaxy formation?

Dark matter halos cluster ... more massive → more clustered





Identify (observed) galaxy populations with (simulated) halos that have the same clustering properties



M/L strong function of M!

Van den Bosch et al 2006 HWR April 1, 2008

3) Galaxy Structure vs Formation Mechanisms

a) (Disk) Galaxy Sizes and Angular Momentum

 In disk galaxies the stellar body is centrifugally supported (stars move on near-circular orbits), with at "spin parameter",

$$\lambda \equiv \frac{J}{G} \sqrt{\frac{E}{M^5}}$$

where J is the angular momentum and E is the binding energy of the system.

 $\lambda_{*,observed} \approx 0.5 - 1$ for disks ($\lambda_* \approx 0.005$ for spheroids)

 \rightarrow Disk size is given by the angular momentum of the material

Angular momentum comes from torques of (adjacent) mass distribution (Hoyle 1949, Ryden and Gunn 1987) Linear theory: $\lambda_{total} = \lambda_{DM} = \lambda_{gas}(init) \sim 1/20$

Why galaxies are disks of a characteristic size

- Torques before the collapse induce spin $\lambda \sim 0.07$
- Gas dissipates (by radiation) all the energy it can without violating angular momentum conservation → circular orbit
- Fall and Efstathion (1980) showed that observed galaxy disks (λ ~0.5) can form only in DM halos through dissipation
 → central concentration (J conserved) → spin-up.

a) Presume there is no DM:

$$\lambda_{obs} \equiv \frac{J \cdot E^{1/2}}{GM^{5/2}} = \lambda_{init} \sqrt{\frac{R_{init}}{R}} \implies \frac{R_{init}}{R} \approx 50$$

We observe $M_{disk} \approx 5 \times 10^{10} M_{sun}$, $R_{disk} \approx 8 \ kpc \Rightarrow R_{init} \approx 400 \ kpc$ $\Rightarrow R_{turn-around} \approx 2 \ R_{init} \approx 800 \ kpc$ $\Rightarrow t_{collapse} \sim 50 \cdot 10^9 \ years for M \sim 5 \times 10^{10} M_{sun}$

b) If the gas is only a small fraction of the total mass: $\Rightarrow v_c(r)$ remains unchanged

$$\Rightarrow R_{init} / R \sim \frac{\lambda_{obs}}{\lambda_{init}} \Rightarrow R_{init} \sim 80 \ kpc$$
$$\Rightarrow t_{dvn} \sim 10^9 \ years$$

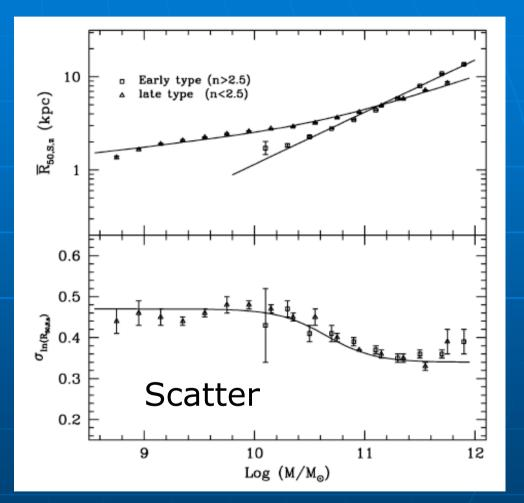
and there is enough time to form disks.

It turns out that the assumption of angular momentum conservation during the gas dissipation yield disk sizes as observed (assuming $\lambda \sim 0.07$)

However: in (numerical) simulations much of the angular momentum is lost \rightarrow modelled disks too small (unsolved)

Luminosity/Mass vs. Size [state of the art incarnation: Shen et al 2004 based on SDSS]

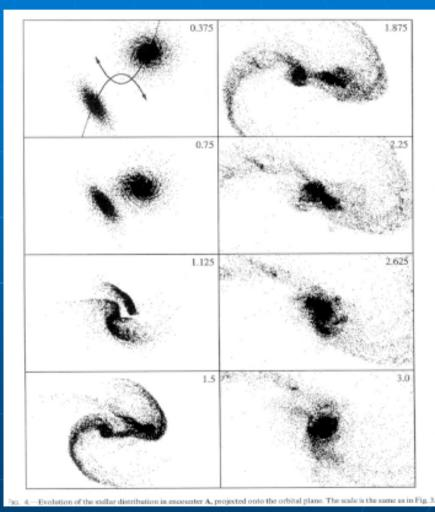
- Well defined size relations with ~2.5 scatter $R \sim M^{0.5}$ at M>3x10¹⁰ M_{Sun}
- Galaxy (stellar) sizes are related to the characteristic angular momentum of the stars (see below)



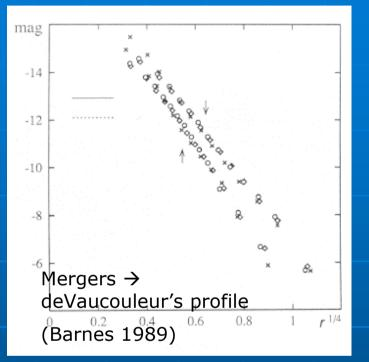
Why are massive galaxies spheroids?

1. Stars form from dense, cold gas

- either in disks
- or from gas that is (violently) shock compressed
- 2. In the established cosmological paradigm larger (halos) form from the coalescence of smaller units
- → Stars in an (near) equilibrium system form from a disk and stay disk-like
- → 'Violent relaxation' shaking up stars (or stars formed during such an event) end up in spheroids
- Is it plausible that in nearly all massive galaxies a (major) merger occurred after star-formation was largely complete?



Some physics of mergers

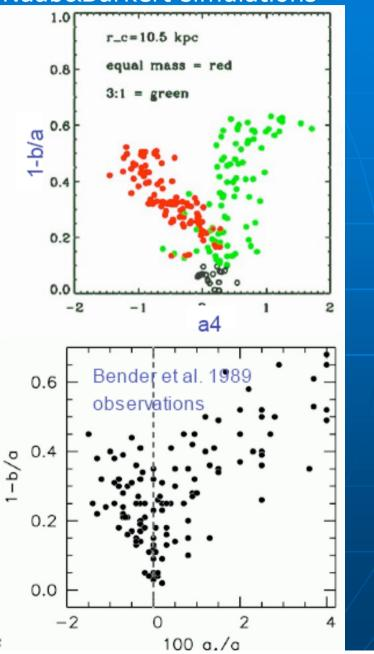


+ Some gas dissipation is needed to get the (central) densities of ellipticals 'right'

Merging moves objects 'within' the fundamental plane!

Isophote shapes

Naab&Burkert simulations




The Smallest and the Largest Galaxies

- Questions:
 - Is there an empirical (upper/lower) limit to 'galaxies'?

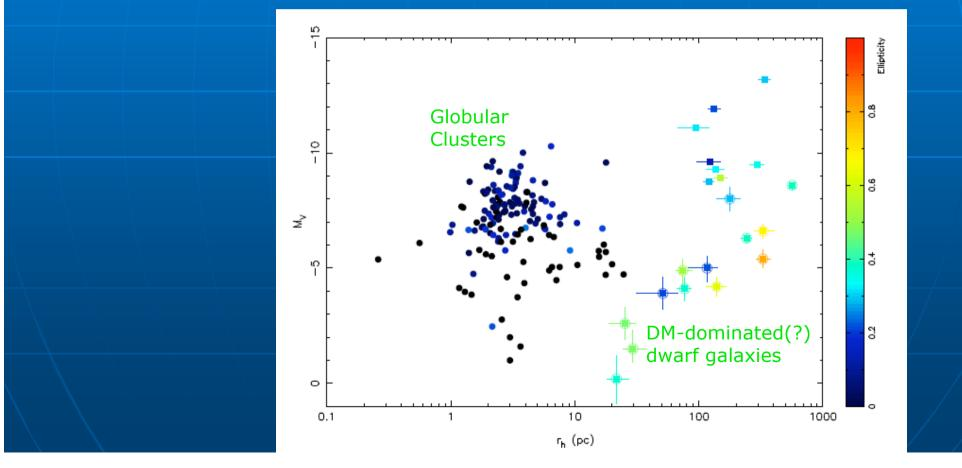
1) 'Dwarf' Galaxies

- Definition (not universally established):
 - galaxy that has $< 1/10^{\text{th}}$ of L_{*} (or M_{*})Milky_Way
 - or v_circ < 100km/s
- Most abundant type of galaxies; contributes negligibly to the total stellar mass budget.
 - Structure and morphologies
 - Often 'irregular' (highly asymmetric)
 - Often of very low surface brightness
- Stellar populations
 - Inevitably low metallicity (<1/10 solar)
 - Some have very young pops. (most stars after z<0.5)
 - Some have only old (>10Gyrs) stars, many are mixed populations
- Dwarfs are interesing regime to test gravity $\leftarrow \rightarrow$ 'feed-back'




The Faintest Galaxies Known to Date Milky Way Satellites

- Most found recently by SDSS (e.g. Belokurov et al 2006)
- Seem to be dark matter dominated
- Same luminosity as globular clusters, but 1000x lower stellar surface mass density



The Extreme Limit of "Galaxy Clustering" **Galaxy Clusters**




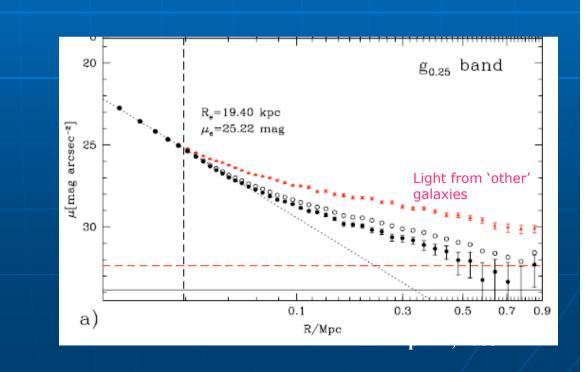
Galaxy Cluster Abell 2218 NASA, A. Fruchter and the ERO Team (STScl, ST-ECF) • STScl-PRC00-08


cD galaxies: the most massive galaxies

- Galaxies with >= 5 L_{MW} are only found at the centers of galaxy clusters
- They are without exception spheroidal
- They have extended light profiles that blend into `intra-cluster' light

'stacked' image of 700 cluster centers (Zibetti et al 2005)







Virgo Cluster:

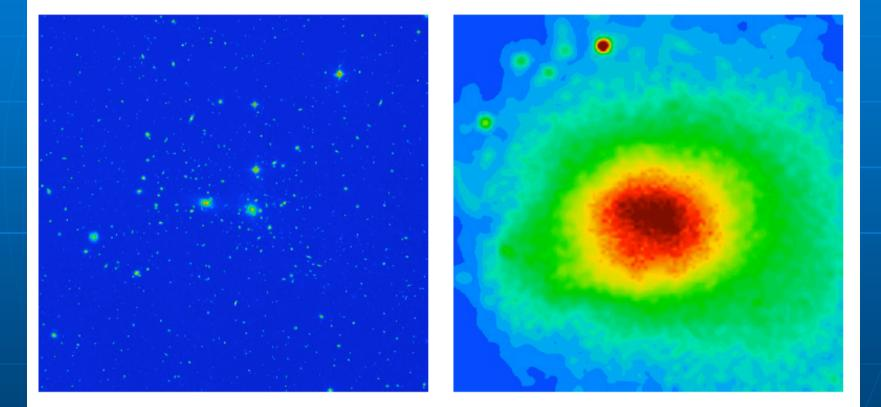
- Nearest large galaxy cluster with more than 2000 galaxies brighter than $M_B \simeq -14 \ (L_B \sim 10^{7.8} L_{\odot})$
- Distance $\sim 17 Mpc$ (dependent on H_0)
- Extend $\sim 10^\circ \doteq 3 Mpc \times 3 Mpc$
- Irregular cluster, densest regions dominated by ellipticals
- Velocity dispersion of galaxies about 600km/s

Coma Cluster:

- One of the most luminous clusters known
- Distance $\sim 100 Mpc$ (dependent on H_0)
- Regular cluster with probably subcluster merging from SW
- Dominated by ellipticals and S0s, two central cDs and one in subcluster
- Velocity dispersion of galaxies about 1000km/s
- Strong X-ray source



Galaxy Clusters are filled with Hot Gas



Coma cluster (left: optical image, right: X-ray image)

The X-ray spectra show the characteristics of Bremsstrahlung of a $\sim 10^8 K$ hot gas. The volume emissivity is: $\frac{dP}{dV} = 2.410^{-27}T^{-1/2}N_e^2 \left[\frac{erg}{cm^3 s}\right]$ The cooling time of the plasma is: $t_{cool} = \frac{3N_e kT}{\frac{dP}{dV}} \simeq \frac{10^{11}}{N_e}T^{1/2} [s]$ For the center of the Coma cluster we have:

$$\begin{split} L &\simeq 10^{44} erg/s \\ \overline{n_e} &\simeq 10^{-3} cm^{-3} \\ \overline{\tau_{cool}} &\simeq 10^{10} yrs \\ M_{gas} &\simeq 10^{13} M_{\odot} \end{split}$$

The following correlations exist between the different components of galaxy clusters:

- The central galaxy density is higher for higher L_X .
- The fraction of spirals is lower for higher L_X .
- The temperature T is proportional to L_X and typically 10⁸K.
- The gas metallicity is lower for higher T and typically 1/3 of solar.
- The ratio of gas-mass to galaxy-mass increases with T up to 5 or more.

• The dominant component in all clusters is dark matter. This follows consistently from the dynamics of galaxies, the hydrostatic equilibrium of the X-ray gas and from gravitational lensing. The typical mass ratios are:

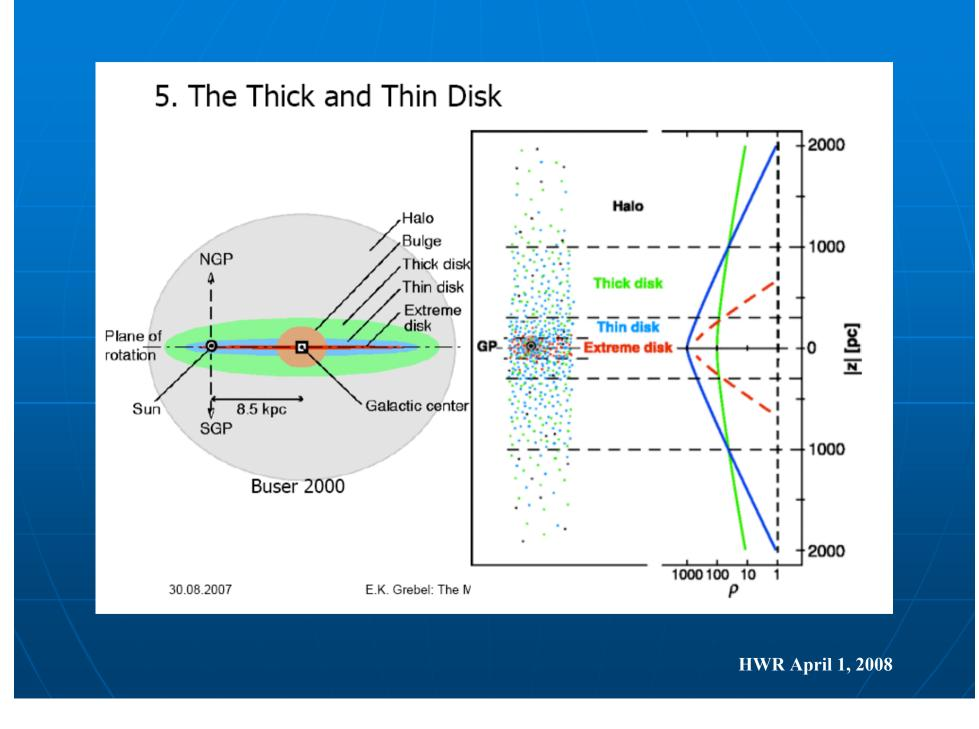
galaxies : X-ray-gas : dark-matter $\simeq 1$: 5 : 25

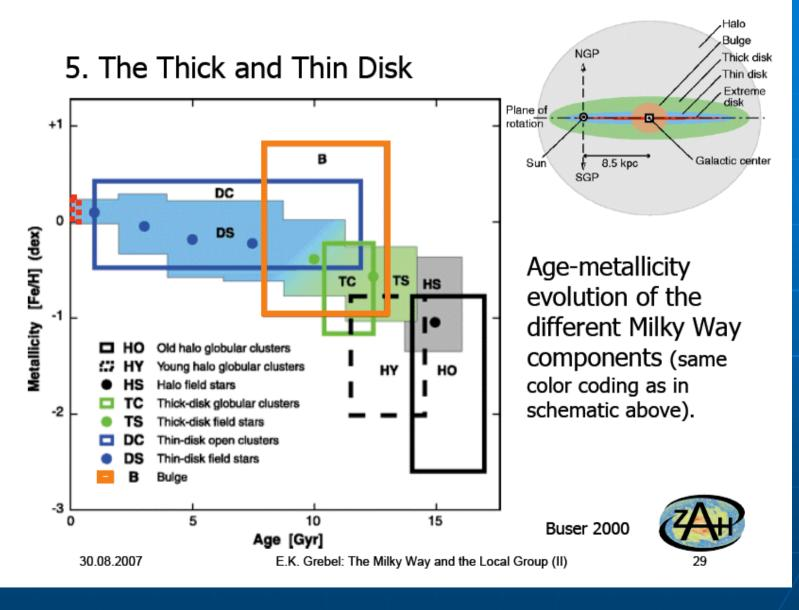
From R. Bender

Galaxy Properties: Summary

- Description of the stellar body of galaxies
 - Spheroid :/post-violent/relaxation/merger stars
 - Disks: not shook-up since formation.
 - In the present-day universe ~50%/50.
- The variety of galaxies in
 - Morphology, shape, structure, ...
 - Stellar content and metallicity....
 - is very restricted (many parameter relations).
- The stellar mass range of galaxies
 - Clearly limited at upper end: 'brightest cluster galaxies'
 - No end in sight (<1000 M*) at the lower end?
- Milky Way
 - Typical galaxies in many ways
 - Central in shaping our thinking about galaxies
 - (historically, but also in future)

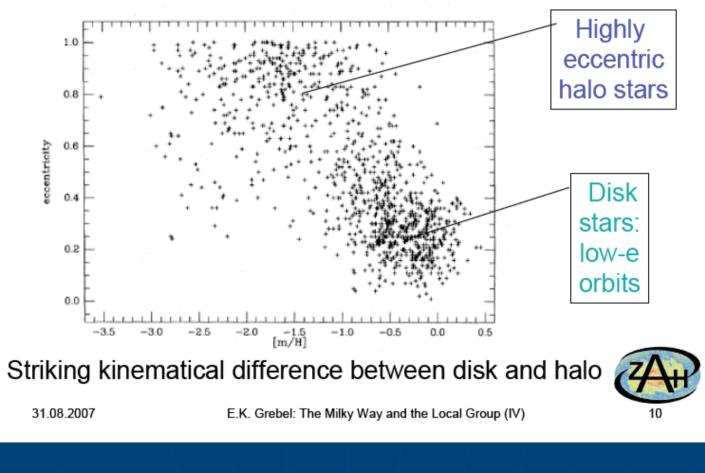






11. The Stellar Halo

Carney et al. (1996) survey of proper motion stars : Orbital eccentricity vs. [m/H] – modern version of ELS



7 Associations and Open Star Clusters



Photo: Gendler

Open Star Clusters



Photo: Bessell

- Mostly loose diffuse systems in the Galactic disk.
- Masses: 3 ≤ log M [M_☉] ≤ 5, >>100 stars, 100–30,000 L_☉
- Radii: 1 to 20 pc; in Galactic disk, small scale height.
- Average life time: ~ 300 Myr; only weakly bound, internal dynamics dominate dissolution.

